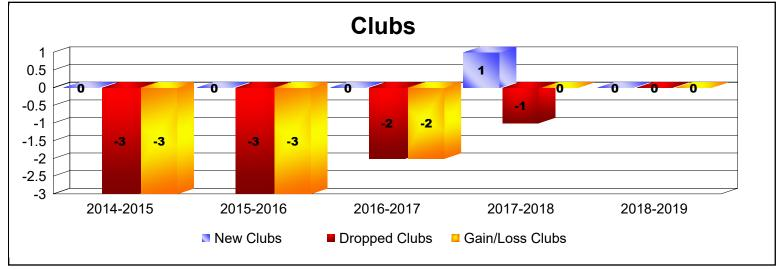
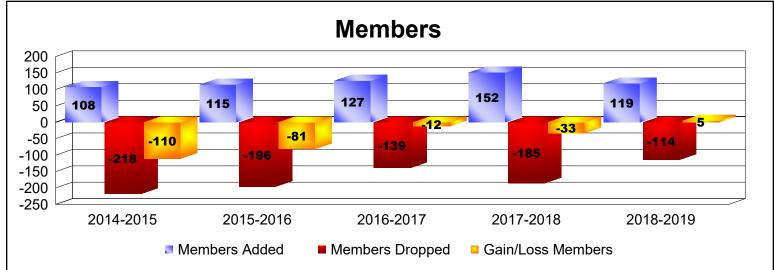
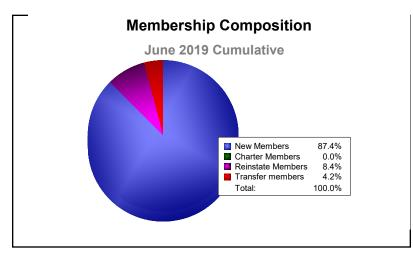
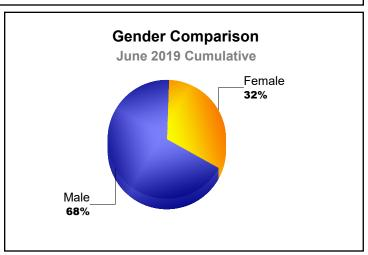
District 12 I As of June 2019 Cumulative

Year	New Clubs	Dropped Clubs	Gain/ Loss Clubs	New Members	Charter Members	Reinstate Members	Transfer Members	Total Member Added	Total Members Dropped	Gain/ Loss Members
2014-2015	0	-3	-3	93	3	3	9	108	-218	-110
2015-2016	0	-3	-3	103	0	4	8	115	-196	-81
2016-2017	0	-2	-2	110	1	8	8	127	-139	-12
2017-2018	1	-1	0	114	28	7	3	152	-185	-33
2018-2019	0	0	0	104	0	10	5	119	-114	5
Average	0	-2	-2	105	6	6	7	124	-170	-46









MBR0065 Page 1 of 1 10/23/2019 1:29:22PM